
#### IMPACT ACOUSTIC®



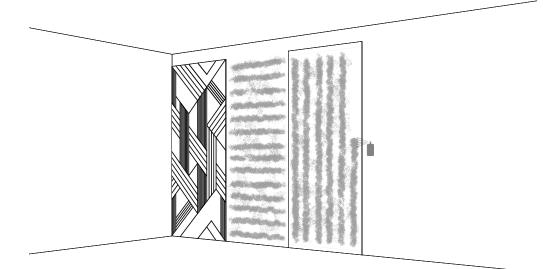
# **Gatsby** Wall Covering

**ASSEMBLY INSTRUCTIONS** 

## **Gatsby** Wall Covering

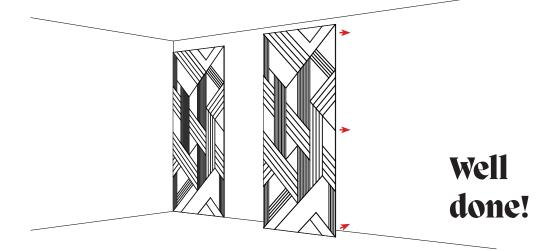
1

For mounting the wall panels, we recommend our spray contact glue. For this purpose, the glue is applied crosswise at a distance of approx. 200mm, for example on the wall vertically and directly on the panel horizontally. A slightly visible film of adhesive is sufficient.



### 2

After alignment of the wall element, the entire surface must be pressed simultaneously for a few seconds.



#### **Note** Wall panels with V-Cuts can be easily attached together and shortened without the joint becoming visible.